

# Capital Gearing Trust plc

#### Fund Information as at:

30th Apr 2021

Share price: £48.20

#### Investment objective

The Company's dual objectives are to preserve shareholders' real wealth and to achieve absolute total return over the medium to longer term.

#### Fund information

#### NAV return history (total returns)

8.3%

8.6%

2.1%

5.0%

13.0%

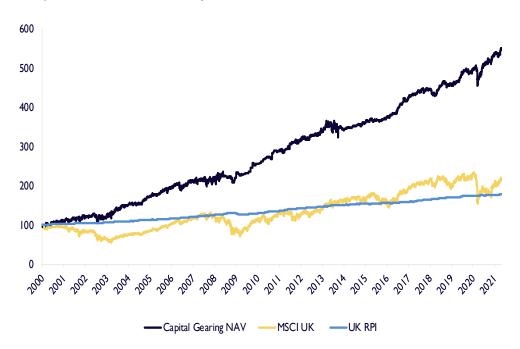
Market Cap.	£689m	1 month	2.5%	2020
Dividend Yield	< 1%	3 month	2.5%	2019
OCF*	0.61%	6 month	7.6%	2018
OCF* (PRIIPS)	0.94%	Year to date	2.5%	2017
Comparator Index	RPI	1 year	14.0%	2016

### Largest fund/equity holdings

Vanguard FTSE Japan ETF	4.8%
Vonovia	2.7%
Vanguard FTSE 100 ETF	2.5%
Grainger	2.0%
Secure Income	2.0%

\*Ongoing Charge Figure

#### NAV performance since January 2000 (total return)



## UK I/L 0.125% 22/03/24

Largest bond holdings

JP I/L 0.10% 10/03/29	1.5%
UK I/L 0.00% 04/05/21	1.5%
UK I/L 0.00% 02/08/21	1.5%
US I/L 2.00% 15/01/26	1.5%

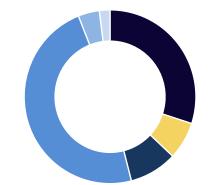
3.1%

#### Currency exposure

GBP	52%
USD	26%
SEK	4%
EUR	8%
JPY	8%
Other	2%

#### Asset allocation

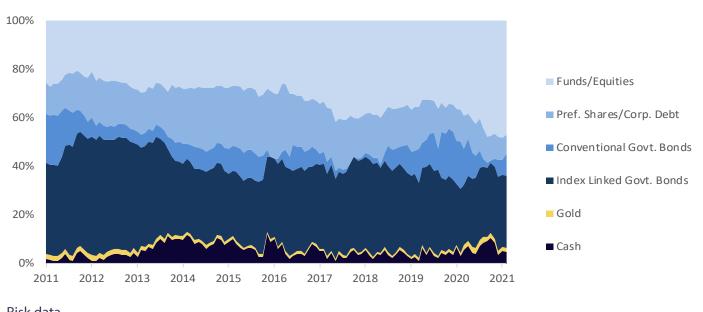
Index Linked Gov't Bonds	30%
Conventional Gov't Bonds	9%
Pref Shares / Corp Debt	8%
Funds / Equities	46%
Cash	5%
Gold	2%



#### Fund/equity breakdown

Equities	19%
Property	21%
Loans	5%
Infrastructure	2%

#### Asset allocation development (%)



NISK Udld	5 Yr Return Annualised	5 Yr Standard Deviation	5 Yr Max Drawdown	Since Jan 2000 Return Annualised S	Since Jan 2000 Standard Deviation	Since Jan 2000 Max Drawdown
Capital Gearing Trust	7.4	1.4	-4.8	8.3	1.7	-9.0
MSCI UK TR	5.8	4.0	-25.5	3.7	4.0	-41.3
SONIA Lending Rate	0.4	0.0		2.3	0.2	

#### Fund details

Fund size	£675m		
No.of holdings	197		
Company	PATAC		
Secretary &	28 Walker St, Edinburgh		
Administrator	EH3 7HR		
Registrar	Computershare Investor Services		
Structure	UK Authorised Investment Trust		
Custodian	Northern Trust		
ISIN	GB0001738615		
Financial Calender	AGM 9 July 2020		
	Dividend paid 17 July 2020		
Mgt Fee	60bps on net assets <£120m		
	45bps on net assets >£120m		
	30bps on net assets >£500m		

#### Managers

#### Peter Spiller

Peter founded CG Asset Management (CGAM) in 2001 and has managed the trust since 1982. Prior to founding CGAM, Peter was a partner and strategy director at Cazenove & Co Capital Management and a US equity investor at Capel Cure & Myers.

#### Alastair Laing

Alastair joined CGAM in 2011 and has managed the fund since that time. Alastair joined CGAM from HgCapital LLP and prior to that worked with the mergers and acquisitions team at Deloitte LLP.

#### **Chris Clothier**

Chris joined CGAM in 2015 and has managed the fund since that time. Chris joined CGAM from IPGL Limited, a private investment vehicle. Prior to that he worked at MMC Ventures.

#### Il super 60 il super

This report is issued to and intended for professional or

sophisticated investors, financial advisors and fund platforms. If you are in any doubt about whether the fund is suitable for you, please contact a financial advisor.

Performance figures have been calculated by CG Asset Management Ltd based on information provided by Morningstar and Northern Trust International Fund Administration Services (Ireland) Ltd. CG Asset management is authorised and regulated by the Financial Conduct Authority. Fund performance is shown after deduction of all fees and management charges, and on the basis of income being reinvested. Past performance is not a guide to future performance. The value of the shares and the income from them can go down as well as up and you may not get back the full amount originally invested. The value of overseas investments will be influenced by the rate of exchange. Although CG Asset Management considers the information included in this document to be reliable, no warranty is given to its accuracy or completeness. The Fund Prospectus and Key Information Documents are available at www.cgasset.com