

Capital Gearing Trust plc

Fund Information as at: Share price: 31st Mar 2019 £41.52

Investment objective

The Company's dual objectives are to preserve shareholders' real wealth and to achieve absolute total return over the medium to longer term

Fund information

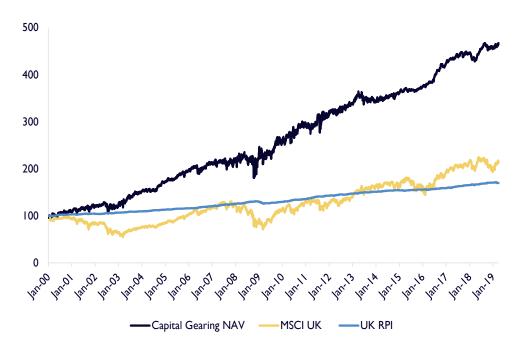
NAV return history (total returns)

	Market Cap.	£325m	1 month	1.8%	2018	2.1%	Vonov
	Yield	< 1%	3 month	2.7%	2017	5.0%	Ishare
-	Ongoing Charge	1.1%	6 month	1.0%	2016	13.0%	Deuts
_	Benchmark	RPI	Year to date	2.7%	2015	4.2%	Vangu
			1 year	7.8%	2014	5.2%	North

Largest fund/equity holdings

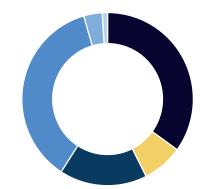
Vonovia	2.7%
Ishares FTSE 100 ETF	2.2%
Deutsche Wohnen	2.0%
Vanguard FTSE Japan ETF	2.0%
North Atlantic Smaller Co	1.9%

NAV performance since January 2000 (total return)



Asset allocation

Index Linked Gov't Bor	nds 33%
Conventional Gov't Bo	nds 10%
Pref Shares / Corp Deb	t 17%
Funds / Equities	37%
Cash	2%
Gold	1%



Largest bond holding

UK I/L 0.125% 22/11/19	7.1%
US I/L 2.00% 15/01/26	2.9%
US I/L 0.25% 15/01/25	2.9%
US I/L 3.875% 15/04/29	1.9%
US I/L 2.375% 15/01/25	1.9%

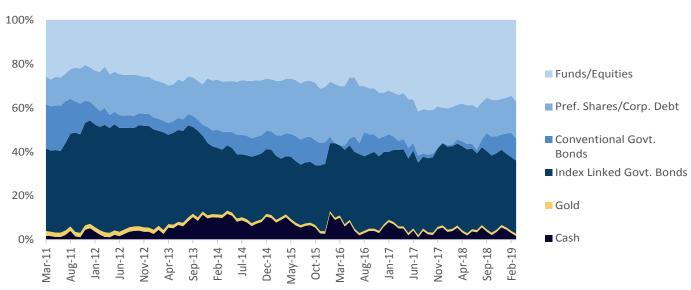
Currency exposure

GBP	53%
USD	29%
EUR	10%
SEK	4%
JPY	2%
Other	2%

Fund/equity breakdown

Property	16%
Equities	14%
Loans	3%
Infrastructure	3%
Private Equity/Hedge Fund	1%

Asset allocation development (%)



KISK Udld	5 Yr Return Annualised	5 Yr Standard Deviation	5 Yr Max Drawdown	Since Jan 2000 Return Annualised	Since Jan 2000 Standard Deviation	Since Jan 2000 Max Drawdown
Capital Gearing Trust	6.0	1.0	-3.3	8.3	1.7	-9.0
MSCI UK TR	5.8	2.9	-12.6	4.1	3.9	-41.3
ICE Libor 3 month	0.6	0.0		2.8	0.2	

Fund details

Dick data

Fund size	£320m		
No.of holdings	176		
Company	PATAC		
Secretary &	21 Walker St, Edinburgh		
Administrator	EH3 7HX		
Registrar	Computershare Investor Services		
Structure	UK Authorised Investment Trust		
Custodian	Northern Trust		
ISIN	GB0001738615		
Financial Calender	AGM 6 July 2018		
	Dividend paid 20 July 2018		
Mgt Fee	60bps on net asset <£120m		
	45bps on net assets >£120m		

Managers

Peter Spiller

Peter founded CG Asset Management (CGAM) in 2001 and has managed the trust since 1982. Prior to founding CGAM, Peter was a partner and strategy director at Cazenove & Co Capital Management and a US equity investor at Capel Cure & Myers.

Alastair Laing

Alastair joined CGAM in 2011 and has managed the fund since that time. Alastair joined CGAM from HgCapital LLP and prior to that worked with the mergers and acquisitions team at Deloitte LLP.

Chris Clothier

Chris joined CGAM in 2015 and has managed the fund since that time. Chris joined CGAM from IPGL Limited, a private investment vehicle. Prior to that he worked at MMC Ventures.

This report is issued to and intended for professional or sophisticated investors, financial advisors and fund platforms. If you

are in any doubt about whether the fund is suitable for you, please contact a financial advisor.

Performance figures have been calculated by CG Asset Management Ltd based on information provided by Morningstar and Northern Trust International Fund Administration Services (Ireland) Ltd. CG Asset management is authorised and regulated by the Financial Conduct Authority. Fund performance is shown after deduction of all fees and management charges, and on the basis of income being reinvested. Past performance is not a guide to future performance. The value of the shares and the income from them can go down as well as up and you may not get back the full amount originally invested. The value of overseas investments will be influenced by the rate of exchange. Although CG Asset Management considers the information included in this document to be reliable, no warranty is given to its accuray or completeness. The fund prospectus and Key Information Documents are available at www.cgasset.com